


Choose from a range of colours or customise to fit your office





The KwickScreen® product range can be fixed or free-standing and reconfigured as your requirements change, offering total flexibility.



Quick Lead Times

Delivered within 3-5 days



Easy

Easy to set up and re-configure



Hygienic


Minimise the risk of infection





Protect your employees


KwickScreen enable you to protect your employees by practising social distancing through:

- Managing foot flow traffic with one-way walking routes around offices with arrowed and signed screens that remind people of important hygiene actions.
- Dividing open plan offices in to discrete spaces, so interaction between different individuals and teams is effectively managed.
- Creating one-way flows in busy corridors to reduce people "passing" each other.
- Dividing lift lobbies so "Up" and "Down" areas can be managed to enable better flow in and out of buildings












Protect your customers

KwickScreen enables you to protect your customers by ensuring social distancing through:

- Establishing building access and exit routes that support safe transition into and out of buildings.
- Creating queue corridors
 with 2m markings that cannot be
 "jumped" in the way that queue
 ropes can.
- Managing customer traffic
 around shopping spaces and tills
 to reduce the risk of customers
 passing or choosing their own
 route which is counter to your
 designed flow.
- Creating multiple waiting or changing areas in large open plan spaces.









Protect your business


KwickScreen enable you to protect your employees by practising social distancing through:

- Providing confidence to your employees that you are taking precautions, whilst enhancing, not ruining, the aesthetic of your office space.
- Providing confidence to customers by using hospital grade equipment to create safe spaces for them to access.
- Using the opportunity to create attractive company branded messages that are interchangeable.











The KwickScreen Product Range

Pro Flagship Screen



Our flagship product, the world's most portable and flexible room partition. It is perfect for open-plan offices and high-traffic areas.

DIMENSIONS

Total Extended Width	300cm
Retracted Width	43cm
Height	190cm or 160cm
Base Width	52cm
Weight	33kg

Air Fixed-to-wall Screen



Our fixed-to-wall option with a simplified, lighter frame the Air is well suited to multi-function areas.

DIMENSIONS

Total Extended Width	300cm
Retracted Width	14cm
Height	190cm or 160cm
Base Width	31cm
Weight	13kg

Duo Dual Screen



Our dual screen option, Duo has a lightweight and open design, good for creating distinct areas in large open plan office spaces..

DIMENSIONS

Total Extended Width	600cm
Retracted Width	30cm
Base Width	50cm
Height	190cm or 160cm
Weight	20kg

KWICHSCREEN® MAKING SPACES

Speak to one of our experts today for a quote...



+44 (0)20 8138 0206



enquiries@kwickscreen.com

